

## Ã Ã»Ã...Ã—Ã•Ã, Asus Eee PC 701

### News

ÃŠÃ”ÃŠÃ•Ã’Ã¢Ã’Ã, : kiat

Ã°Ã’Ã’Ã•Ã—Ã¡Ã Ã•Ã—Ã”Ã• : 30/10/2007 14:50:00

## Ã Ã»Ã...Ã—Ã•Ã, Asus Eee PC 701

Asus Eee PC 701

Ã Ã»ÃŠÃ’Ã Ã¢ÃfÃ—Ã”Ã•ÃŠÃ¢Ã•Ã•Ã¼Ã”Ã±Ã ÂµÃ•ÃfÃ—Ã¢Ã’Ã’Ã Ã...ÃŠÃ¡Ã•Ã•Ã”Ã•Ã•Ã¼Ã™Ã©ÃŠÃ’  
 Ã£Ã”Ã Ã»ÃŠÃ’Ã Ã”Ã©Ã’Ã¢Ã•ÃŠÃ¡Ã’Ã•Ã’Ã¡  
 Ã’Ã©Ã±Ã,Ã¢Ã±Ã’Ã•Ã Ã...ÃŠÃ¡Ã¡ÃfÃ•Ã•Ã’Ã’ÃfÃ’Ã’Ã¡Ã...Ã•ÃfÃ’Ã¢Ã’Ã¢Ã’Ã,Ã•Ã•Ã”Ã¢Ã•Ã”Ã¡¼ÃŠÃ”Ã’  
 Ã¡Ã¡Ã”Ã’Ã¢» Ã•Ã,Ã’Ã¡ÃfÃ™Ã©Ã”Ã’Ã•Ã±Ã”Ã’ Ã¶Ã©Ã’Ã’Ã’Ã¡Ã¡Ã•Ã Ã¢ÃfÃ—Ã”Ã•ÃŠ Asus Eee PC  
 701 Ã•Ã•Ã¡Ã’Ã’ Ã¢Ã©Ã’ÃŠÃ£Ã’Ã•Ã’Ã’Ã—Ã Ã»ÃŠÃ’Ã•Ã,Ã”Ã’ÃŠÃ¢ÃfÃ¡Ã’Ã°Ã©Ã’ÃŠ



Ã•Ã’Ã•Ã°Ã•Ã±Ã’ÃŠÃ Ã»Ã¢Ã¢Ã•ÃŠ Asus Eee PC 701 Ã¡Ã’Ã’Ã¡Ã”Ã•Ã’  
 ÃfÃ”Ã”Ã’Ã•Ã”Ã’Ã”Ã—Ã¢Ã©Ã’Ã’Ã’Ã¢Ã’Ã,Ã£Ã’Ã»ÃfÃ•Ã Ã•Ã”Ã¢Ã•Ã,Ã£Ã’ÃŠÃ’Ã’ Commart  
 Comtech 2007 Ã Ã’Ã—Ã•Ã’Ã¼Ã,,Ã”Ã”Ã”Ã¡Ã’Ã,Ã’ 2007  
 Ã’Ã•Ã©Ã”Ã•Ã•Ã•ÃŠÃ Ã»Ã¢Ã’Ã’ÃŠÃ’Ã•Ã©

ÃªÃ” Ã¼Ã »ÃfÃ	Intel Celeron M 900 MHz ULV, cache L2 of 256 KB, FSB 400 MHz
ÃfÃ• Ã°Ã° Ã»Ã	Xandros Linux ÃŠÃ’Ã•Ã’ÃfÃ ¶ÃµÃ”Ã’ÃµÃ’ Ã©ÃŠ MS Windows XP Ã¢Ã’Ã©

Intel NG82910GM LE/NH82801 FBM	
512 MB DDR2 400 MHz	
7 " wide-screen, 800 x 480 "Asus Eee PC 701"	
Integrated Intel 910GMLE Express	
Asus Eee PC 701 Webcam	
3.5" ASUS Eee PC 701	
4 GB	
10/100 Mbit/s	

Ã ÄÃ	Ethernet LAN, 56 K Modem, WiFi 802.11 b/g
Ã¸Ã¹ Ã'Ã'	225 x 165 x 21~35 Ã•Ã•.
Ã¹Ã© Ã"Ã¸Ã ¹Ã'Ã¸	0.92 Ã¸Ã¸.

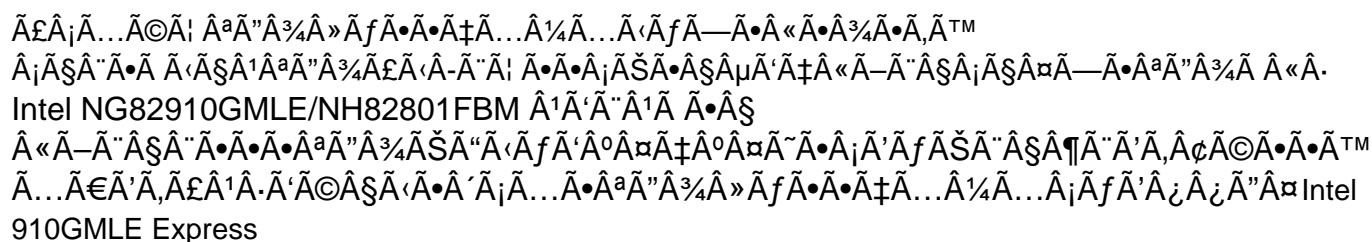
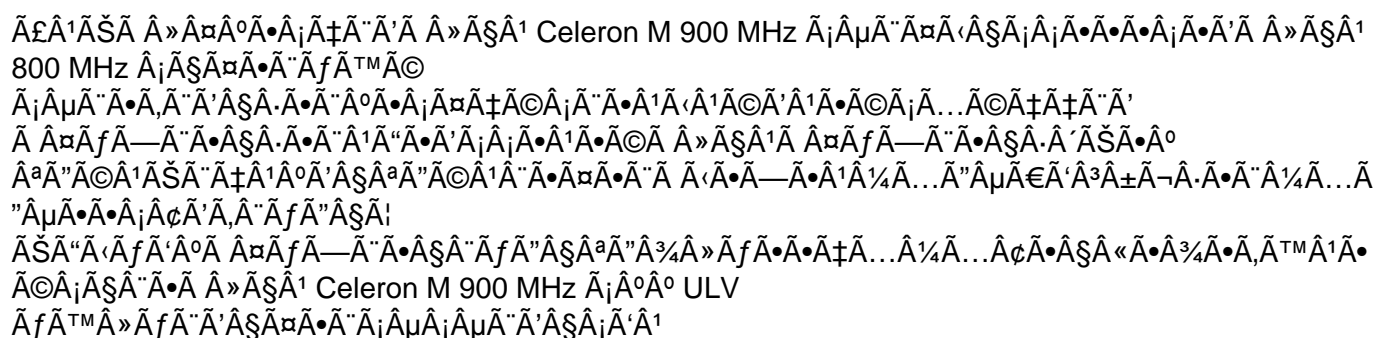
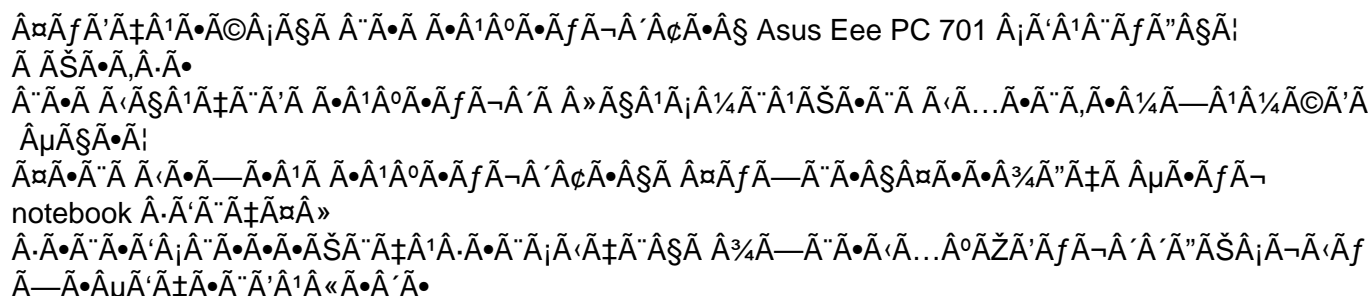
ÃŠÃ"Ã¸ÃfÃ'Ã° Asus Eee PC 701 Ã•Ã•Ã"Ã¹Ã"Ã•Ã'Ã¸Ã¸Ã•Ã Ã¸ÃfÃ—Ã"Ã•ÃŠÃ£Ã¸Ã©Ã'Ã™Ã¹Ã'Ã©Ã¹  
Ã Ä»ÃŠÃ¹Ã Ã¸ÃfÃ—Ã"Ã•ÃŠÃ¹Ã'ÃŠÃ•Ã°  
ÃªÃ"Ã©Ã¹ÃŠÃ"Ã±Ã¹Ã°Ã'ÃŠÃ¹Ã"Ã©Ã¹Ã•Ã'Ã"Ã¸Ã•Ã"Ã Ã¸Ã'Ã—Ã•Ã¹Ã¼Ã...Ã"ÃµÃ£Ã'Ã³Ã±Ã¬Ã•Ã•Ã"Ã¹Ã¼Ã  
...Ã"ÃµÃ•Ã¸Ã¸Ã¸Ã'Ã,Ã"ÃfÃ"ÃŠÃ!  
Ã¸ÃµÃ"Ã¸ÃŠÃ¹Ã¸ÃµÃ"Ã'ÃŠÃ¸Ã¸Ã¹Ã Ä...ÃŠÃ¸Ã¹Ã©Ã•Ã,Ã Ã•Ã"Ã'Ã¹Ã'Ã©Ã¹  
ÃŠÃ¹Ã•Ã'ÃfÃ¶Ã'Ã™Ã Ä»ÃŠÃ¹Ã¸Ã¹Ã±Ã•Ã'ÃŠÃ¹Ã'Ã©

Ã Ä"Ã"ÃfÃ"Ã"ÃµÃ©Ã¹Ã¸Ã'Ã¹Ã•Ã•Ã"Ã¸Ã'Ã¸Ã'ÃfÃ¶Ã'Ã¸Ã'Ã¸Ã»Ã©Ã¹Ã¸Ã•Ã,Ã¬Ã°Ã•ÃfÃ¬Ã'Ã•Ã¸Ã¸Ã¸Ã'Ã¹Ã¹Ã¹Ã¹Ã¹  
ÃªÃ"Ã©Ã¹ÃŠÃ"Ã±Ã¹Ã¸ÃfÃ¸Ã¸Ã•ÃŠÃ Ã¸ÃfÃ—Ã"Ã•ÃŠÃ¹Ã•Ã¹Ã¼Ã"Ã±Ã ÄµÃ•ÃfÃ¬Ã¼Ã¸Ã¼Ã'ÃŠÃ"Ã±Ã¹  
Ã£Ã¸Ã¬Ã'Ã¸Ã¸Ã¹Ã—Ã•Ã¸Ã»Ã©Ã¹Ã¸Ã•Ã,Ã¬Ã°Ã•ÃfÃ¬Ã' Asus Eee PC 701  
Ã¹Ã•Ã©Ã¸Ã¸Ã¸Ã"ÃµÃ"Ã'ÃŠÃ¸Ã¸Ã¹



Ã¸Ã...Ã'ÃŠÃ¹Ã'Ã¸Ã¹Ã"Ã¸Ã»Ã©Ã¹Ã¸Ã•Ã,Ã¬Ã°Ã•ÃfÃ¬Ã'Ã•Ã¸Ã¸Ã¸Ã¹Ã...Ã©Ã±  
Ã¸ÃŠÃ¸Ã¸Ã¸Ã¹Ã¹Ã¹Ã¼Ã"Ã¹Ã»Ã"Ã'Ã£ÃµÃ©Ã¸Ã¸Ã•Ã,Ã¬Ã°Ã•ÃfÃ¬Ã'Ã'Ã•Ã¸Ã¸Ã¸Ã¹ÃªÃ'Ã©Ã¹Ã¸Ã¹Ã¬Ã"ÃŠ  
Ã"Ã'Ã°Ã³Ã¼Ã...Ã"Ã¸Ã¹Ã'Ã™Ã"Ã•Ã Ã'ÃŠÃ¹Ã±Ã"Ã'Ã•Ã'ÃŠÃ"Ã±Ã¹Ã¸Ã¹Ã¸Ã¹Ã¸ Touch Pad  
ÃµÃ"Ã'Ã•Ã,Ã™Ã"Ã'Ã©Ã±Ã,

<https://www.trendypda.com/modules/news/article.php?storyid=1456>





A detailed view of the internal components of a laptop, showing the motherboard, fan, and various connectors. The motherboard is green and populated with numerous chips and components. A large black fan is visible on the right side, connected to a power source. The laptop is open, and the internal components are clearly visible.

Page 5 / 6



Ã•Ã©Ã'Â§Ã•Ã"Â§ : [3D News](#)